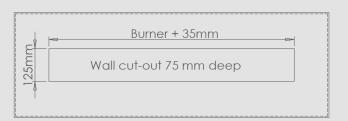
www.decoflame.com

The decoflame® Built-in Manual Burner with Lip™ is part of the made-to-measure range of decoflame® bioethanol fires. Its simple layout makes it versatile and adaptable for a large variety of fireplace applications.

The burner's length can be 400 - 500 - 600 - 700 - 800 - 900mm.

On the following page you can find information about the diffrent sizes and download Autocad Drawings for all of them.








www.decoflame.com

FEATURES

- Decoflame® brushed stainless steel manual burner
- Brushed stainless steel lip
- Adjustable flame height
- · No chimney required
- Shutter tool
- Lighter
- Safety chamber
- Fuel Funnel
- 3M Sponge

TECHNICAL INFORMATION	400	500	600	700	800	900
Fuel Capacity: L	1.9	2,5	3,1	3,6	4,1	4,6
Fuel consumption: L/h	0,33	0,42	0,52	0,60	0,68	0,77
Burning time: h	3 - 6	4 - 7	5 - 8	5 - 9	5 - 9	5 - 10
Heat output max.; kW	2	2,5	3	3.5	4	4.5
Net weight: kg	6.3	7.4	8.6	9.7	10.9	12
Minimum room size: m ³	42	51	60	70	80	90

Finish: Brushed stainless steel and optional hardened, optic-white glass



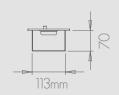
BUILT-IN BURNER WITH LIP





WALL CUT-OUT







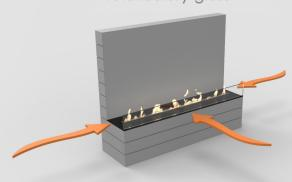
www.decoflame.com

Decoflame strongly recommends installing one or more glass shields in order to protect the flame from draught, while keeping it vivid. The glass shield is available on request and can be mounted on the furniture/wall in which the fireplace is installed. Please see bellow the situations where the glass is optional and where it is mandatory.


Optional glass




Mandatory glass



Optional glass



Mandatory glass



Optional glass



Mandatory glass





www.decoflame.com

It is imperative to follow the indications in the User manual, concerning the installation of decorative or electronic items above the fireplace.









www.decoflame.com

Take a video tour in our showroom

Take a virtual tour in our showroom





